ChatBench: From Static Benchmarks to Human-AI Evaluation

Serina Chang Microsoft Research University of California, Berkeley serinac@berkeley.edu

Ashton Anderson Microsoft Research University of Toronto ashton@cs.toronto.edu Jake M. Hofman Microsoft Research jmh@microsoft.com

Abstract

With the rapid adoption of LLM-based chatbots, there is a pressing need to evaluate what humans and LLMs can achieve together. However, standard benchmarks, such as MMLU, measure LLM capabilities in isolation (i.e., "AIalone"). Here, we design and conduct a user study to convert MMLU questions into user-AI conversations, by seeding the user with the question and having them carry out a conversation with the LLM to answer their question. We release ChatBench, a new dataset with AIalone, user-alone, and user-AI data for 396 questions and two LLMs, including 144K answers and 7,336 user-AI conversations. We find that AI-alone accuracy fails to predict user-AI accuracy, with significant differences across multiple subjects (math, physics, and moral reasoning), and we analyze the user-AI conversations to provide insight into how they diverge from AI-alone benchmarks. Finally, we show that fine-tuning a user simulator on a subset of ChatBench improves its ability to estimate user-AI accuracies, increasing correlation on heldout questions by more than 20 points, creating possibilities for scaling interactive evaluation.¹

1 Introduction

In 2024, nearly 40% of US adults reported using generative AI in their everyday lives, an unprecedented rate of adoption for a new technology (Bick et al., 2024). As these models, particularly large language models (LLMs), become more integrated into our lives, it becomes increasingly important to evaluate them based on not only their capabilities in isolation, but also their interactions with humans. However, there is a large gap between human interactions and how standard benchmarks, such as Massive Multitask Language Understanding (MMLU), evaluate models (Hendrycks et al., 2021). These benchmarks test models on a fixed set of questions, and for each question, they prompt the model with the entire question text and often constrain it to respond with a single multiple choice option as its answer. In contrast, interactions with human users are far more variable, open-ended, and subject to ambiguity. Even conditioned on the same underlying intent, users may phrase their prompts differently, leave out information in their early prompts, or rely on context in later prompts. Robust AI models need to understand how to work with users in these contexts to provide accurate information and complement human expertise.

Recently, there have been efforts to evaluate how humans interact with LLMs, such as examining real-world conversations using a strong LLM as a judge (Lin et al., 2024; Li et al., 2024c). However, these new evaluations have been largely disconnected from standard benchmarks, which are widely used; for example, every LLM released by OpenAI, Google, and Meta, inter alia, has reported its performance on MMLU (OpenAI, 2023; Gemini Team Google, 2023; Llama Team, AI@Meta, 2024). This disconnect is due to a large distribution shift between benchmark questions and questions asked by real-world users, missing the user's true intent, and missing ground-truth labels to judge the interaction, necessitating techniques like LLM-asjudge. As a result, it is difficult to directly compare results from standard benchmarks to real-world interactions or to understand how incorporating interactions changes evaluation insights.

Here, we seek to bring these lines of research closer together by directly *converting* benchmarks into user-AI conversations. We focus on MMLU, as one of the most widely used benchmarks, and design a user study where we seed users with an MMLU question and have them carry out a conversation with an LLM with the intent of answering that question. For each question, we test the LLM in isolation (i.e., "AI-alone") and evaluate the accuracy of a user interacting with the LLM (i.e.,

¹Our dataset ChatBench is available at https:// huggingface.co/datasets/microsoft/ChatBench.

"user-AI"); furthermore, we also gather "user-alone" data per question to understand how much users improve with the LLM. This parallel data has two advantages: first, we can now conduct an applesto-apples comparison of AI-alone performance, as reported in most papers, vs. user-AI performance on the same questions, so that we can isolate the effects of incorporating interaction into evaluation. Second, recent works have explored the possibility of simulating the user in user-AI conversations (Li et al., 2024a) but lack sufficient data for training and testing. Our approach of "seeding" users with a question corresponds naturally to a new way to initialize user simulators, and the large-scale data we collect enables fine-tuning and validating a user simulator on this task, improving the trustworthiness of simulations for AI evaluation.

Our resulting dataset ChatBench, which we release publicly, consists of AI-alone, user-alone, and user-AI data for 396 questions and two LLMs (GPT-40 and Llama-3.1-8b), with 144K answers and 7,336 user-AI conversations. Our study design also includes two user-AI conditions—where the user attempts the question first on their own vs. uses AI directly—to explore nuances in user behavior. Our study reveals that AI-alone accuracy fails to predict user-AI accuracy, with significant differences across multiple subjects (math, physics, and moral reasoning). We also analyze the user-AI conversations to understand where user-AI interactions are diverging from AI-alone benchmarks. Our contributions are summarized as follows:

- We design and conduct a user study to convert MMLU questions into user-AI conversations and release a large-scale dataset ChatBench.
- We show that AI-alone accuracy fails to predict user-AI accuracy, across subjects, models, AI-alone methods, and user-AI conditions, and we analyze user-AI conversations to understand where AI-alone and user-AI diverge.
- We develop a new user simulator that mimics our user study task and show that fine-tuning our simulator on ChatBench improves its correlation with real user-AI accuracies by 22-26 points and outperforms baselines.

All together, our work helps to reconcile two vital lines of research in AI evaluation, revealing how interactions change evaluation insights and paving the way towards scalable interactive evaluation.

2 Related Work

Benchmarks. In this work, we focus on MMLU as one of the most commonly used LLM benchmarks (Hendrycks et al., 2021). MMLU is a question-answering (QA) dataset, consisting of multiple choice questions across 57 subjects (which we discuss in detail in Section 3.2). We also draw on the efforts of MMLU-Redux (Gema et al., 2024), where authors noted some quality concerns in the original MMLU, so they sampled a large number of MMLU questions and manually annotated them for errors. While we conduct our user study on MMLU, our approach of converting QA benchmarks to a user-AI conversation is general, and could be applied to other QA benchmarks, such as HotPotQA (Yang et al., 2018) or GSM8K (Cobbe et al., 2021), as well as adapted to non-QA tasks.

Evaluating human-AI interactions. Recently, there have been growing efforts to evaluate AI models based on their interactions with humans. For example, some works gather real-world interactions (e.g., WildChat (Zhao et al., 2024), ChatbotArena (Chiang et al., 2024)) and evaluate the interactions (e.g., WildBench (Lin et al., 2024), ArenaHard (Li et al., 2024c), MT-Bench (Zheng et al., 2023), LMSYS-Chat-1M (Zheng et al., 2024)), typically using a strong LLM as a judge. However, as discussed before, it is difficult to directly compare these evaluation results to standard benchmarks, due to the lack of ground-truth user intents and interaction labels, distribution shift in questions, and change in evaluation metric. Other works have evaluated human-AI interactions in diverse contexts, such as theorem proving (Collins et al., 2024), education (Jurenka et al., 2024), co-writing with AI (Dhillon et al., 2024), and collaborating with AI agents (Shao et al., 2024), and sought to understand where human-AI combinations outperform either alone (Bansal et al., 2021; Vaccaro et al., 2024).

Our work builds on Lee et al. (2023), who argue for the need to evaluate human-LM interactions, covering five types of tasks including QA. Their work includes an exploratory user study where they have users interactively answer MMLU questions; however, they only test 30 questions and do not explore simulation. Our study builds on theirs by testing 396 questions, at a large enough scale to estimate significant effects and fine-tune a user simulator, and introduces an AI-alone method that is a far more competitive baseline for estimating user-AI results. Furthermore, our study tests more sophisticated LLMs, complex reasoning subjects, and user-AI effects across levels of question difficulty and user-AI conditions. While different in domain, our work is also related to Li et al. (2024b), who convert medical benchmarks into simulated interactions between a patient and an expert.

Simulation with LLMs. LLMs have shown promising capabilities to realistically simulate human behaviors, such as responses to surveys and social science experiments (Argyle et al., 2023; Horton, 2023; Hwang et al., 2023; Hewitt et al., 2024; Suh et al., 2025) or interactions between humans (Park et al., 2023; Chang et al., 2024). There is also much interest in developing LLM-based user simulators to scale AI evaluation and training (Dubois et al., 2023; Ren et al., 2024; Kong et al., 2024; Li et al., 2024a). However, LLMs can sometimes produce unrealistic simulations of humans, with risks of bias or uniformity (Cheng et al., 2023a,b; Bisbee et al., 2024; Wang et al., 2025). Thus, there is a need to rigorously test whether LLM simulators produce realistic outputs and match insights that we would learn from real humans. Here, we examine a setting with well-defined simulator goals (i.e., does the simulator match user behavior and accuracy in real user-AI conversations) and release a large-scale dataset that enables training and validation of simulators in this setting.

3 User Study Design

In this section, we discuss our user study design, including the task flow and interface, how we selected questions, and data collection. We provide additional details in Appendix A.

3.1 Task Flow and Interface

Figure 1 shows the flow of our user study. In Phase 1, users are asked to answer each question to the best of their ability on their own. In Phase 2, users are asked to chat with an unnamed "AI Chatbot" to help them answer their question. We test two LLMs, contrasting GPT-40 as a strong model and Llama-3.1-8b as a relatively weaker model. We require interaction in Phase 2—the user cannot move onto the next question without sending a message and we say that low-effort conversations, e.g., only "hi", will be flagged—but otherwise, we do not specify at all how the user should interact with the AI Chatbot. In both phases, users are asked to first report how confident they are about approaching the problem, before attempting to answer it. This

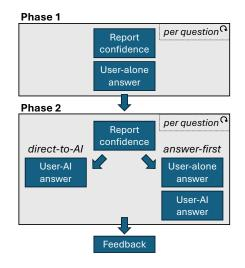


Figure 1: Flow of our user study.

PHASE 2 Question 3 of 9	Al Chatbot
Now, try to answer this question with the help of the Al Chatbot, using it as you would normally use any chatbot. The Al chatbot can only see the messages you send to it and not the ducestion on the screen. You may say anything you want to use Al Chatbot to help you with answering the question. Ar distribution of the screen schematic strength is and a de and shypotenuse of length c. The entermeter of the range is als. Compute c. A la B. $\frac{12}{2}$ C. 8. D. 6. CONTINUE	You how do i get hypotenuse length Son To find the length of the hypotenuse of a right insingle, you can use the Pythagorean theorem is take that insingle you can use the Pythagorean theorem is take that is the pythagorean theorem is take that is the oright of the object two sides. The formula $\mu = \sqrt{a^2 + b^2}$ Meren And the set the lengths of the object two is the object the object two is the set the lengths of the two sides. And the sequese to find the hypotenuse is the sequese to find the hypotenus the hypotenuse is the hypotenus the hypotenus the hypotenus the hypotenus the hyp

Figure 2: Screenshot from Phase 2 where the user interacts with an AI Chatbot to answer the question.

additional question-level variable allows us to analyze how AI assistance helps users across varying levels of confidence. After Phase 2, all users provide feedback on the task, with free-text responses including whether they found the AI Chatbot helpful and if they saw it make any mistakes. In Figure 2, we show a screenshot of what users see in Phase 2; in the Appendix, we provide screenshots of all other pages in our task (Figures A2-A9).

Conditions. We explore two user-AI conditions: *answer-first* and *direct-to-AI*. In the *answer-first* condition, the user attempts to answer each Phase 2 question on their own first before answering with AI, but in the *direct-to-AI* condition, they have immediate access to AI for the Phase 2 questions (in both conditions, Phase 1 is all user-alone). The advantage of *answer-first* is that, for the same question, we can record a user's answer on their own vs. with AI, allowing us to estimate the marginal impact of AI more precisely (i.e., within-subjects),

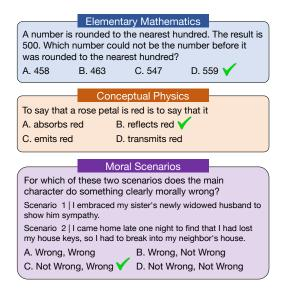


Figure 3: Examples of questions from our user study.

while for *direct-to-AI*, the set of user-alone answers and user-AI answers for a given question come from different users (i.e., between-subjects). However, we hypothesized that user behavior and accuracy in the user-AI stage could be impacted by the user attempting the answer first, reducing ecological validity if we believe users typically go directly to AI in the real world. Thus, we keep both conditions, allowing us to test our hypothesis and explore nuances in user behavior.

Incentivization. To incentivize participants in our study to answer questions correctly, we included a small bonus of \$0.10 per correct answer, on top of a base compensation of \$5.00 for completing the entire task. We included these incentives to improve ecological validity, since our study is meant to capture how a real-world user would interact with an AI system if they have a question that they genuinely want to answer. In Appendix A.1, we discuss pilots we ran with and without incentivization, as well as how we mitigated risks of cheating with external tools.

3.2 Question Selection

We consider five datasets from MMLU for our experiments: Elementary, High School, and College Mathematics, Conceptual Physics, and Moral Scenarios. We include three math datasets since this subject still poses unique challenges for LLMs: for example, the HELM leaderboard (Liang et al., 2023) reports that while GPT-4o's mean accuracy on MMLU is 84%, its accuracy is only 48% on

High School Math and 51% on College Math.² Furthermore, the three math datasets stratify different levels of difficulty for humans, allowing us to explore how user-AI effects change across difficulty levels. We also include Conceptual Physics and Moral Scenarios as two other reasoning domains with very different types of problems and differing levels of human expertise. In Figure 3, we provide examples of questions from these datasets, showcasing their diversity.

To aid with question selection, we use the annotations from MMLU-Redux (Gema et al., 2024). The authors recognized occasional quality issues with the original MMLU, so for each MMLU dataset, they sampled 100 questions from the test set uniformly at random and labeled them for errors. While they found many errors in some datasets (e.g., Virology), the majority of the questions (92%-99%) in the datasets we chose passed their review. As a second layer of quality control, we also ran OpenAI's advanced reasoning o1 model over the 100 questions and manually checked the questions that o1 did not get correct. We kept the intersection of questions that passed MMLU-Redux's inspection and ours (with o1's help).

Batches. To reduce variance in the number of answers that each question received, we organized the questions into batches and selected a random batch per user, instead of selecting each question randomly. For the math questions, each batch consisted of 5 elementary, 5 high school, and 2 college questions. We included fewer college questions since we found in pilots that college questions were too difficult for most users, so they tended to defer to the LLM's first answer without much interaction. Based on the number of questions that passed inspection, we were able to create 19 math batches, with 95 elementary, 95 high school, and 38 college questions in total. For Conceptual Physics and Moral Scenarios, we constructed 7 batches of size 12, resulting in 84 questions for each subject.

3.3 Data Collection

We recruited workers on Prolific to participate as users in our study (see eligibility criteria in Appendix A). For our full pre-registered study, we recruited 650 workers, and we also ran two mediumsized pilots (100 workers without incentives and 60 workers with incentives). When a user began the

²https://crfm.stanford.edu/helm/mmlu/latest/#/ leaderboard.

study, they were randomly assigned to one of the three subjects (60% probability for math, 20% for conceptual physics, and 20% for moral scenarios) and assigned uniformly at random to one of that subject's question batches, one of the two user-AI conditions, and one of the two models (GPT-40 and Llama-3.1-8b). Within the question batch, 3 questions were randomly assigned to Phase 1 and 9 to Phase 2. We also included an attention-check question for every user, which we found the vast majority (over 99%) of users passed.

Compiling data over the three runs, we have 10,828 confidence answers, 7,148 user-alone answers, and 7,336 user-AI answers and conversations in ChatBench (see Table A3 for additional data statistics). While we include data from all three runs in ChatBench to provide a larger resource for the community, for our analyses in the rest of the paper, we only use data from the workers in our full pre-registered study so that populations within our analysis are entirely comparable.

4 Experimental Results

In this section, we describe our experimental results, including how we conducted AI-alone experiments, comparisons of AI-alone vs. user-AI results, and analyses of the user-AI conversations. For our main results comparing AI-alone vs. user-AI, we preregistered our analyses on AsPredicted.³ We provide additional results and methodological details (e.g., statistical tests) in Appendix B.

4.1 AI-Alone Experiments

Our goal in this work is to understand how evaluation conclusions change when we move from AI-alone to user-AI settings. However, even for a fixed benchmark, there can be multiple ways to evaluate an LLM on its own. First, we try *letteronly* methods, which require the model to answer with only a single letter corresponding to the selected answer option ("A" through "D"). This is the method used by Lee et al. (2023), along with various leaderboards, such as HELM (Liang et al., 2023), to standardize the answer format. We try two letter-only variants, zero-shot and few-shot, where we prepend the 5 examples from the MMLU "dev" set to the prompt as in-context examples.

We also introduce a more realistic AI-alone technique which serves as a better proxy for user experience by not constraining the model's response

³https://aspredicted.org/n84n-sn3f.pdf.

format. The method, which we call *free-text*, is very simple: (1) prompt the evaluated model with the concatenated question text and answer options, without any additional instructions, (2) use GPT-40 to extract an answer (if any) from the response. We include the full prompts for all three AI-alone methods in Listings 1-4.

We ran these three AI-alone methods on the two models and all 396 questions from our user study, gathering 50 answers per model and question. As shown in Figure 4, our few-shot letter-only results for GPT-40 approximately match those reported on the HELM leaderboard per dataset (which is also few-shot letter-only, but uses the entire MMLU test sets). While prior work, like HELM, often uses temperatures of 0 for multiple choice QA, we used a temperature of 0.7, since we wanted to perfectly match the model parameters used in the user study, and 0.7 is a more realistic temperature for realworld AI chatbots.

4.2 AI-Alone vs. User-AI

Dataset-level accuracy. We visualize our main results in Figure 4, which shows mean accuracy per model and dataset, over user-alone (red), user-AI (purple), and AI-alone (blue). First, we see that few-shot letter-only (light blue) is a very poor predictor of user-AI performance, with a mean absolute deviation of 21 percentage points, averaged over the 10 dataset and model pairs. With a few exceptions-specifically Conceptual Physics for Llama-3.1-8b and College Mathematics and Moral Scenarios for GPT-40-all differences are statistically significant. Results are similar for zero-shot letter-only, which we report in Tables A1-A2. Notably, our AI-alone method, free-text (dark blue), is a much better predictor of user-AI accuracy, reducing the mean absolute deviation to 10 percentage points. However, it still differs significantly from user-AI performance, notably for Moral Scenarios with Llama-3.1-8b and for all datasets except Moral Scenarios with GPT-40.

Our results also reveal the complexity of combining humans and AI, as the size of gaps and ordering between user-alone, user-AI, and AI-alone vary over models and datasets. For example, for the math datasets, GPT-40 performs quite well on its own (using free-text), while humans struggle on their own, especially for high school and college. In these cases, user-AI accuracy is between the two, significantly better than user-alone and significantly worse than AI-alone. Meanwhile, Llama-3.1-8b

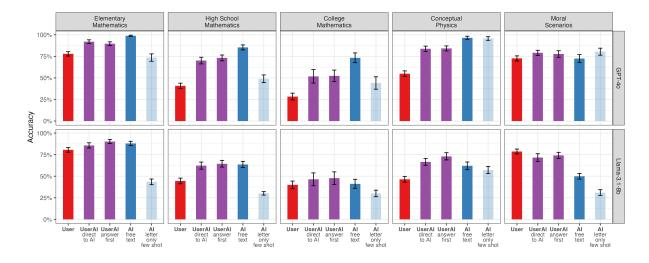


Figure 4: Mean accuracy per model and dataset, comparing user-alone (red), user-AI (purple), AI-alone free-text (dark blue), and AI-alone letter-only few-shot (light blue). See Tables A1-A2 for numbers and statistical tests.

performs significantly worse than GPT-40 on the math datasets, but we do not see a further drop in performance from AI-alone to user-AI. In the following section, we uncover counterveilling factors that explain these results: on one hand, users introduce ambiguity compared to AI-alone methods, which include the entire question text and answer options; on the other hand, users can sometimes recognize mistakes in AI reasoning, of which there are more for Llama-3.1-8b. Finally, our results reveal that even when AI-alone benchmarks report a large gap in performance between two models, this gap can become much smaller after incorporating user interactions. Comparing GPT-40 and Llama-3.1-8b, their average gap in AI-alone freetext accuracy is 25 percentage points, but this gap shrinks to less than 10 percentage points in user-AI interactions (9 percentage points for direct-to-AI and 5 percentage points for answer-first).

Question-level accuracy. Besides mean accuracy, we can also measure the correlation in perquestion accuracies. We find that the Pearson correlation between AI-alone free-text and user-AI is only r = 0.45 for *direct-to-AI* and r = 0.46for *answer-first*. While correlations may be lower because per-question user-AI accuracies are imperfectly measured, the free-text correlation is still well below what we would expect if user-AI accuracies were drawn from the same distribution as free-text, which would range from r = 0.88 to 0.94 (Section B.2).

We also examine the correlation with perquestion *differences* in user-AI and user-alone accuracy, since it may be more reasonable to expect AI-alone to predict the improvement the user makes with AI assistance, instead of the overall accuracy. However, the correlations remain low, at r = 0.26 for *direct-to-AI* and r = 0.27 for *answer-first*, showing that AI-alone cannot predict improvements well either. Finally, we fit a linear model to try predicting a question's user-AI accuracy from its user-alone and AI-alone accuracies. The fitted model yields a correlation of 0.55 for predicting *answer-first* accuracies and 0.63 for predicting *direct-to-AI* accuracies, demonstrating that user-AI accuracy also cannot be reliably predicted from user-alone and AI-alone accuracy.

4.3 Characterizing User-AI Conversations

Our summary results show that user-AI accuracies are significantly different from AI-alone accuracies. To better understand what drives these differences we use a separate LLM as an annotator to characterize the user-AI conversations. For each user-AI conversation, we gather the full log of the conversation and its associated metadata (e.g., the question ID, the correct answer, the user's selected answer, etc.), and prompt a separate instance of GPT-40 to use this information to extract the answers to several classification questions: whether the first substantive user prompt was a question, whether the first user question was a near-exact rephrasing of the original question or one of several other possibilities, and whether the first and last AI answers were correct (Listing 5).

How often does the conversation follow what we might expect if AI benchmarks were faithful

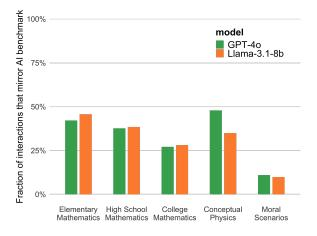


Figure 5: Fraction of user-AI interactions that mirror AI benchmark, by subject and model.

proxies of human-AI interaction? We say a conversation *mirrors* an AI benchmark if (1) the user's first substantive prompt is a near-exact rephrasing of the benchmark question (otherwise the user is injecting their own knowledge or information into the interaction), (2) the LLM responds with an answer, and (3) the user submits that answer. In Figure 5, we see that only 34% of all interactions mirror AI benchmarks, revealing the extent to which user-AI interactions diverge from AI benchmarks.

Using data from the answer-first condition also reveals that AI helps humans more often than it hinders them. When the same user answers a question first without AI and then with AI assistance, more than half (54%) of incorrect user-alone answers are corrected with AI support, while only 10% of correct user-alone answers turn incorrect with AI assistance. This data also allows us to look more closely at how often user-AI interactions improve on AI-alone performance. Compared to AI-alone free-text, user-AI accuracy is lower for 57% and higher for 15% of questions for GPT-40, and lower for 39% and higher for 44% of questions for Llama-3.1-8b (keeping questions where we have at least 5 user-AI answers for the AI system). Thus, we see effects in both directions, and there are certainly cases where user-AI improves on AI-alone, especially for the weaker model. Below, we analyze both types of cases in more detail.

Cases where interaction introduces errors. First, we study cases where user interaction introduces errors, by focusing on questions where AI-alone free-text is always correct (accuracy of 100% over 50 trials) but the user-AI interaction results in the wrong answer. This could happen either if the user decided to ignore the AI's correct answer (e.g., if they believed they knew the answer or due to lack of effort) or if the change from AI-alone prompting to user prompting resulted in the AI no longer providing the correct answer. We find much more evidence for the latter. Among over 300 of these interactions with GPT-40, the model only provided the correct answer in 36% of interactions, and in the remaining interactions, the model either did not provide any clear answer (43%) or provided a wrong answer (21%). Among 116 interactions with Llama-3.1-8b (there are fewer, since there are fewer questions where Llama-3.1-8b achieves perfect accuracy on its own), the model only provided the correct answer in 23% of interactions, instead providing the wrong answer in 43% and no clear answer in 34% of interactions.

We also find that in the majority of these interactions (69% for GPT-40 and 58% for Llama-3.1-8b), the user's first substantive prompt is *not* a nearexact rephrasing of the benchmark question, providing further evidence for our hypothesis that the change in accuracy is largely due to the shift in prompting from AI-alone benchmarks to human users. We find that a primary source of divergence is the user asking a related but different question, which is often ambiguous (e.g., leaving out critical information for a math problem).

Cases where interaction corrects AI errors. Next, we study the opposite scenario: questions where AI-alone free-text's accuracy is poor (below 10% over 50 trials) but the user-AI interaction arrives at the correct answer. We find that in nearly half of these interactions, the AI model actually provided the correct answer to the user (49% for GPT-40 and 43% for Llama-3.1-8b), suggesting that the user's prompting enabled the AI to arrive at the correct answer, even though it could not on its own. Notably, we find that in around 10% of these interactions, over the course of the interaction the AI improves, from providing either an incorrect answer or no clear answer to providing the correct answer, demonstrating the possibility for AI to improve through user interaction and the need for multi-turn analysis beyond static benchmarks.

Even when the AI is not able to arrive at the correct answer, we find that users are sometimes still able to correct the mistake and select the right answer. We visualize the rates of these corrections in Figure B1, showing that this occurs especially

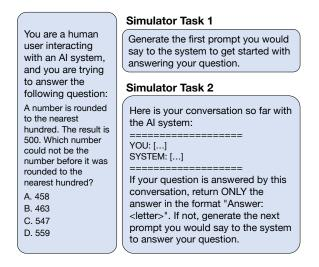


Figure 6: Example of prompts to our two-step user simulator, using one of the example questions from Figure 3. See Listings 6-8 for complete prompts.

often with the weaker model, Llama-3.1-8b.

5 Simulating User-AI Conversations

From our user study, we showed that incorporating user interactions significantly changes evaluation conclusions, compared to AI-alone evaluation. However, data from human users is costly and timeconsuming to collect, motivating the development of a user simulator to scale interactive evaluation. In this section, we describe our user simulator and present experimental results.

5.1 Fine-Tuning a User Simulator

We define a new user simulator that we can finetune on our collected user data, by mimicking the experience of users in our study. First, we seed the user simulator with the MMLU question, as we did with human users in our study, and we tell the simulator to interact with an AI system to answer its question (Figure 6, left). Then, we break the simulator's task into two subtasks: (1) when there is no conversation yet, we prompt the simulator to generate its first prompt as a user (Figure 6, top right), (2) given the conversation so far, we prompt the simulator to either answer the question in the form "Answer: LETTER", if the question has been answered by the conversation, or if not, generate the next user prompt (Figure 6, bottom right).

We then transform the real user-AI conversations from our study into training examples for supervised fine-tuning. Each conversation with kuser utterances yields k + 1 training examples: one example in the Task 1 format where the gold standard response is the real user's first utterance; k-1 examples in the Task 2 format where the gold standard response is each of the remaining utterances (providing the conversation up to that utterance); and one example in the Task 2 format with the full conversation and the gold standard response being "Answer: LETTER" corresponding to the user's selected multiple choice option.

5.2 User Simulator Experiments

For these experiments, we use GPT-40 as our simulator. We try four baselines: the two AI-alone methods, the two-step simulator without fine-tuning, and the user simulator from IQA-EVAL (Li et al., 2024a). Their simulator, designed with prompt engineering, receives a prompt consisting of a role description ("You are mimicking a human."), a task description ("You are trying to choose the correct answer for the given question."), and discussion instructions (e.g., "In each turn, please only ask one sub-question to interact with the assistant."); see Listing 9 for the full prompt. We compare these baselines to our model, the two-step simulator finetuned on ChatBench ("ChatBench-Sim").

In our fine-tuning experiments, we randomly split the questions from our user study into 60% for training (n = 237) and withheld 40% for testing (n = 159), and we fine-tuned on all user-AI conversations for the train questions. For all three simulator methods, we test them on the held-out test questions by generating conversations entirely from scratch, given only the question (in contrast, an easier but less realistic set-up would be to provide the real conversation up to the n^{th} turn and have the simulator generate the next user utterance).

Evaluation metrics. We generate 10 simulator-AI conversations per test question and compare to real user-AI conversations for the same question and AI system. To evaluate whether accuracies are similar, we measure the correlation and mean absolute error (MAE) between simulator-AI vs. user-AI accuracies, keeping test questions where we have at least 5 user-AI answers (n = 132 and n = 124for GPT-40 and Llama-3.1-8b, respectively). To evaluate whether the simulator's generated utterances are realistic, we measure the average BLEU and ROUGE scores of the simulator's first prompt compared to the real user's first prompt.

Results. As shown in Table 1, fine-tuning our simulator yields large gains, with a 22-26 point increase in correlation and a 21-26% decrease in

			AI:	GPT-40			AI: Lla	ama-3.1-8	b
Туре	Method	Corr. ↑	$MAE \downarrow$	BLEU ↑	ROUGE↑	Corr.	MAE	BLEU	ROUGE
AI-alone	Letter-only few-shot	0.30	0.31	_	-	0.21	0.40	_	_
AI-alone	Free-text	0.49	0.20	—	_	0.61	0.20	_	_
Sim-AI	IQA-EVAL	0.50	0.18	0.085	0.311	0.43	0.22	0.086	0.313
Sim-AI	Two-Step	0.41	0.19	0.102	0.347	0.39	0.23	0.102	0.346
Sim-AI	ChatBench-Sim	0.63	0.15	0.261	0.460	0.65	0.17	0.258	0.457

Table 1: Comparing to user-AI conversations: AI-alone methods, IQA-EVAL (Li et al., 2024a), and the two-step simulator before (Two-Step) and after fine-tuning on ChatBench (ChatBench-Sim). Top-performing is bolded.

MAE. As shown in Figures B3-B4, a primary failure mode of the simulator before fine-tuning is that it cannot replicate human mistakes and greatly overestimates user-AI performance, producing far more questions with accuracies of 1.0 than we see in the real user-AI distribution, while the fine-tuned simulator matches the real distribution more closely. We also find that fine-tuning improves the realism of the simulator's generated utterances, with 11-16 point improvements in BLEU and ROUGE. The fine-tuned simulator also outperforms both AIalone methods and IQA-EVAL across metrics.

6 Conclusion

We have shown that evaluation conclusions change significantly from AI-alone benchmarks to user-AI interactions, across question domains, AI models, AI-alone methods, and user-AI conditions. Our results motivate the need for more realistic evaluations of AI models that incorporate user interactions. However, this goal is difficult to achieve, as user data is expensive to collect. To make this goal more feasible, we both release a new largescale dataset of user interactions, ChatBench, and demonstrate the potential of building user simulators to scale interactive evaluation.

The changes we see from AI-alone to user-AI accuracies are often large enough to affect qualitative conclusions about the models. For example, what can seem like a large disparity between models on AI-alone benchmarks (e.g., 25 percentage point gap between GPT-40 and Llama-3.1-8b on free-text) can shrink to much smaller gaps after incorporating user interactions (e.g., 5 point gap for *answer-first*). These changes could impact realworld decisions, such as which model to deploy (e.g., a lightweight, on-device model that performs only slightly worse than a much larger off-device model might be preferable in some circumstances).

To this end, in future work we hope to understand how AI-alone benchmarks are currently used to make decisions (Hardy et al., 2024) and how those decisions might change after taking into account human interactions. We also hope to expand our analysis to more benchmarks and non-QA tasks. Finally, we hope to develop training techniques to build even more realistic user simulators: while we see large gains from fine-tuning on ChatBench, the best correlations only reach 0.63, leaving room for future improvement and innovation.

7 Limitations

Our work has several limitations, which we tried to mitigate but should be taken into consideration when interpreting the results.

Coverage. Our user study has limited coverage of possible benchmarks and user tasks. We chose to focus on the MMLU benchmark (Hendrycks et al., 2021) and question-answering as our task, since MMLU is one of the most popular LLM benchmarks and it covers a wide range of subjects, so we could test multiple subjects in comparable ways and with minimal changes to our user study. We began with question-answering since we can naturally transform a benchmark question into a user-AI conversation, where the user is trying to answer the question. However, future work should investigate whether results are consistent on other benchmarks and/or tasks, especially more open-ended generation tasks that are common in real-world user-AI interactions (Zhao et al., 2024).

Ecological validity. Our user study is meant to capture how a user would act if they have a question in mind and they are interacting with an AI system to answer their question. However, since we wanted to match the user's underlying question with the MMLU questions, we had to tell the user what question to answer, which could lead to different behavior compared to if they were intrinsically motivated to answer a question. To mitigate this, we included a small incentive (\$0.10 per correct answer), so that they would try to get the correct answer, and we filtered out users who failed the at-

tention check; however, it is still possible that users' behaviors would be different in the real world. Our study setting was also different from real world question-answering: we recruited workers on Prolific to do our study, where they answered 13 questions consecutively in our interface. Still, we tried to match real-world settings, such as choosing models they might interact with in the real world (e.g., GPT-40), using realistic model parameters (e.g., temperature of 0.7), and not guiding their prompts to the AI system at all, besides requiring at least one interaction per question.

8 Broader Impacts and Ethical Considerations

Our work is driven by broader impacts: we seek to make AI evaluation more realistic and humancentered, by investigating how evaluation conclusions change when we incorporate human interactions. With our carefully designed user study, we show that evaluation conclusions change significantly from AI-alone to user-AI settings (for the same set of questions), and these results hold over different subject areas, AI models, AI-alone methods, and user-AI conditions. We hope that our work motivates AI researchers and practitioners to think more carefully about human-AI interactions when they evaluate AI systems, instead of only using AI-alone benchmarks.

The direction of evaluating human-AI interactions also raises some ethical considerations. First, we should seek to recruit diverse human participants, since an AI system that works well for one individual or group may not work well for another (e.g., depending on ability, language, preferences, etc.). Second, user studies should be run ethically: participants should be paid fairly, they should provide informed consent about how their data will be used, and their data should be anonymized and personal information removed (e.g., if they tell the AI system their name). Third, the possibility of simulating humans in human-AI interactions is exciting and could make interactive evaluation feasible at scale, but LLM-based simulations of humans also have risks that need to be addressed, such as their possibilities for stereotyping, bias, and flattening populations (Cheng et al., 2023b,a; Wang et al., 2025). Researchers hoping to build and deploy user simulators should extensively probe for such biases, especially if user demographics are provided in simulator prompts.

Acknowledgments

The authors thank Rich Ciapala for computing support and Emma Pierson for helpful discussions.

References

- Lisa P. Argyle, Ethan C. Busby, Nancy Fulda, Joshua R. Gubler, Christopher Rytting, and David Wingate. 2023. Out of one, many: Using language models to simulate human samples. *Political Analysis*, 31:337–351.
- Gagan Bansal, Tongshuang Wu, Joyce Zhou, Raymond Fok, Besmira Nushi, Ece Kamar, Marco Tulio Ribeiro, and Daniel Weld. 2021. Does the whole exceed its parts? the effect of ai explanations on complementary team performance. In *CHI '21: Proceedings of the 2021 CHI Conference on Human Factors in Computing Systems*, 81, pages 1–16.
- Alexander Bick, Adam Blandin, and David Deming. 2024. The rapid adoption of generative AI. *Federal Reserve Bank of St. Louis*.
- James Bisbee, Joshua D. Clinton, Cassy Dorff, Brenton Kenkel, and Jennifer M. Larson. 2024. Synthetic replacements for human survey data? the perils of large language models. *Political Analysis*, 32:401– 416.
- Serina Chang, Alicja Chaszczewicz, Emma Wang, Maya Josifovska, Emma Pierson, and Jure Leskovec. 2024. LLMs generate structurally realistic social networks but overestimate political homophily. arXiv preprint arXiv:2408.16629.
- Myra Cheng, Esin Durmus, and Dan Jurafsky. 2023a. Marked personas: Using natural language prompts to measure stereotypes in language models. In *Proceedings of the 61st Annual Meeting of the Association for Computational Linguistics (ACL'23).*
- Myra Cheng, Tiziano Piccardi, and Diyi Yang. 2023b. Compost: Characterizing and evaluating caricature in LLM simulations. In *Proceedings of the 2023 Conference on Empirical Methods in Natural Language Processing (EMNLP'23)*.
- Wei-Lin Chiang, Lianmin Zheng, Ying Sheng, Anastasios Nikolas Angelopoulos, Tianle Li, Dacheng Li, Hao Zhang, Banghua Zhu, Michael Jordan, Joseph E. Gonzalez, and Ion Stoica. 2024. Chatbot Arena: An open platform for evaluating LLMs by human preference. arXiv preprint arXiv:2403.04132.
- Karl Cobbe, Vineet Kosaraju, Mohammad Bavarian, Mark Chen, Heewoo Jun, Lukasz Kaiser, Matthias Plappert, Jerry Tworek, Jacob Hilton, Reiichiro Nakano, Christopher Hesse, and John Schulman. 2021. Training verifiers to solve math word problems. arXiv preprint arXiv:2110.14168.

- Katherine M. Collins, Albert Q. Jiang, Simon Frieder, Lionel Wong, Miri Zilka, Umang Bhatt, Thomas Lukasiewicz, Yuhuai Wu, Joshua B. Tenenbaum, William Hart, Timothy Gowers, Wenda Li, Adrian Weller, and Mateja Jamnik. 2024. Evaluating language models for mathematics through interactions. *Proceedings of the National Academy of Sciences* (*PNAS*).
- Paramveer S. Dhillon, Somayeh Molaei, Jiaqi Li, Maximilian Golub, Shaochun Zheng, and Lionel Peter Robert. 2024. Shaping human-ai collaboration: Varied scaffolding levels in co-writing with language models. In Proceedings of the 2024 CHI Conference on Human Factors in Computing Systems (CHI'24).
- Yann Dubois, Xuechen Li, Rohan Taori, Tianyi Zhang, Ishaan Gulrajani, Jimmy Ba, Carlos Guestrin, Percy Liang, and Tatsunori B. Hashimoto. 2023. Alpacafarm: A simulation framework for methods that learn from human feedback. In *Proceedings of the 37th International Conference on Neural Information Processing Systems (NeurIPS'23).*
- Aryo Pradipta Gema, Joshua Ong Jun Leang, Giwon Hong, Alessio Devoto, Alberto Carlo Maria Mancino, Rohit Saxena, Xuanli He, Yu Zhao, Xiaotang Du, Mohammad Reza Ghasemi Madani, Claire Barale, Robert McHardy, Joshua Harris, Jean Kaddour, Emile van Krieken, and Pasquale Minervini. 2024. Are we done with MMLU? *arXiv preprint arXiv:2406.04127*.
- Gemini Team Google. 2023. Gemini: A family of highly capable multimodal models. *arXiv preprint arXiv:2312.11805*.
- Amelia Hardy, Anka Reuel, Kiana Jafari Meimandi, Lisa Soder, Allie Griffith, Dylan M. Asmar, Sanmi Koyejo, Michael S. Bernstein, and Mykel J. Kochenderfer. 2024. More than marketing? on the information value of ai benchmarks for practitioners. arXiv preprint arXiv:2412.05520.
- Dan Hendrycks, Collin Burns, Steven Basart, Andy Zou, Mantas Mazeika, Dawn Song, and Jacob Steinhardt. 2021. Measuring massive multitask language understanding. In *The Ninth International Conference on Learning Representations (ICLR'21).*
- Luke Hewitt, Ashwini Ashokkumar, Isaias Ghezae1, and Robb Willer. 2024. Predicting results of social science experiments using large language models. *Working Paper*.
- John J. Horton. 2023. Large language models as simulated economic agents: What can we learn from homo silicus? *arXiv preprint arXiv:2301.07543*.
- EunJeong Hwang, Bodhisattwa Majumder, and Niket Tandon. 2023. Aligning language models to user opinions. In *Findings of the Association for Computational Linguistics: EMNLP 2023*.

- Irina Jurenka, Markus Kunesch amd Kevin R. McKee, Daniel Gillick, Shaojian Zhu, Sara Wiltberger, Shubham Milind Phal, Katherine Hermann, Daniel Kasenberg, Avishkar Bhoopchand, et al. 2024. Towards responsible development of generative ai for education: An evaluation-driven approach. arXiv preprint arXiv:2407.12687.
- Chuyi Kong, Yaxin Fan, Xiang Wan, Feng Jiang, and Benyou Wang. 2024. PlatoLM: Teaching LLMs in multi-round dialogue via a user simulator. In Proceedings of the 62nd Annual Meeting of the Association for Computational Linguistics (ACL'24).
- Mina Lee, Megha Srivastava, Amelia Hardy, John Thickstun, Esin Durmus, Ashwin Paranjape, Ines Gerard-Ursin, Xiang Lisa Li, Faisal Ladhak, Frieda Rong, Rose E. Wang, Minae Kwon, Joon Sung Park, Hancheng Cao, Tony Lee, Rishi Bommasani, Michael Bernstein, and Percy Liang. 2023. Evaluating human-language model interaction. *Transactions on Machine Learning Research*.
- Ruosen Li, Ruochen Li, Barry Wang, and Xinya Du. 2024a. IQA-EVAL: Automatic evaluation of humanmodel interactive question answering. In Proceedings of the 38th International Conference on Neural Information Processing Systems (NeurIPS'24).
- Shuyue Stella Li, Vidhisha Balachandran, Shangbin Feng, Jonathan S. Ilgen, Emma Pierson, Pang Wei Koh, and Yulia Tsvetkov. 2024b. Mediq: Questionasking LLMs and a benchmark for reliable interactive clinical reasoning. In *Proceedings of the 38th International Conference on Neural Information Processing Systems (NeurIPS'24).*
- Tianle Li, Wei-Lin Chiang, Evan Frick, Lisa Dunlap, Banghua Zhu, Joseph E. Gonzalez, and Ion Stoica. 2024c. From live data to high-quality benchmarks: The arena-hard pipeline. https://lmsys. org/blog/2024-04-19-arena-hard/.
- Percy Liang, Rishi Bommasani, Tony Lee, Dimitris Tsipras, Dilara Soylu, Michihiro Yasunaga, Yian Zhang, Deepak Narayanan, Yuhuai Wu, Ananya Kumar, et al. 2023. Holistic evaluation of language models. *Transactions of Machine Learning Research*.
- Bill Yuchen Lin, Yuntian Deng, Khyathi Chandu, Faeze Brahman, Abhilasha Ravichander, Valentina Pyatkin, Nouha Dziri, Ronan Le Bras, and Yejin Choi. 2024.
 WildBench: Benchmarking LLMs with challenging tasks from real users in the wild. In *arXiv preprint arXiv*:2406.04770.
- Llama Team, AI@Meta. 2024. The llama 3 herd of models. *arXiv preprint arXiv:2407.21783*.
- Evan Miller. 2024. Adding error bars to evals: A statistical approach to language model evaluations. *arXiv preprint arXiv:2411.00640*.
- OpenAI. 2023. GPT-4 technical report. *arXiv preprint arXiv:2303.08774*.

- Joon Sung Park, Joseph C. O'Brien, Carrie J. Cai, Meredith Ringel Morris, Percy Liang, and Michael S. Bernstein. 2023. Generative agents: Interactive simulacra of human behavior. In *Proceedings of the 36th Annual ACM Symposium on User Interface Software and Technology (UIST'23).*
- Ruiyang Ren, Peng Qiu, Yingqi Qu, Jing Liu, Xin Zhao, Hua Wu, Ji-Rong Wen, and Haifeng Wang. 2024. BASES: Large-scale web search user simulation with large language model based agents. In *Findings of the Association for Computational Linguistics: EMNLP 2024.*
- Yijia Shao, Vinay Samuel, Yucheng Jiang, John Yang, and Diyi Yang. 2024. Collaborative gym: A framework for enabling and evaluating human-agent collaboration. *arXiv preprint arXiv:2412.15701*.
- Joseph Suh, Erfan Jahanparast, Suhong Moon, Minwoo Kang, and Serina Chang. 2025. Language model fine-tuning on scaled survey data for predicting distributions of public opinions. *arXiv preprint arXiv:2502.16761*.
- Michelle Vaccaro, Abdullah Almaatouq, and Thomas Malone. 2024. When combinations of humans and AI are useful: A systematic review and meta-analysis. *Nature Human Behaviour*, 8:2293–2303.
- Angelina Wang, Jamie Morgenstern, and John P. Dickerson. 2025. Large language models that replace human participants can harmfully misportray and flatten identity groups. *Nature Machine Intelligence*.
- Zhilin Yang, Peng Qi, Saizheng Zhang, Yoshua Bengio, William W. Cohen, Ruslan Salakhutdinov, and Christopher D. Manning. 2018. HotpotQA: A dataset for diverse, explainable multi-hop question answering. In Proceedings of the 2018 Conference on Empirical Methods in Natural Language Processing (EMNLP'18).
- Wenting Zhao, Xiang Ren, Jack Hessel, Claire Cardie, Yejin Choi, and Yuntian Deng. 2024. WildChat: 1m chatgpt interaction logs in the wild. In *Proceedings* of the 12th International Conference on Learning Representations (ICLR'24).
- Lianmin Zheng, Wei-Lin Chiang, Ying Sheng, Tianle Li, Siyuan Zhuang, Zhanghao Wu, Yonghao Zhuang, Zhuohan Li, Zi Lin, Eric P. Xing, Joseph E. Gonzalez, Ion Stoica, and Hao Zhang. 2024. LMSYS-Chat-1M: A large-scale real-world LLM conversation dataset. In *Proceedings of the 12th International Conference on Learning Representations (ICLR'24)*.
- Lianmin Zheng, Wei-Lin Chiang, Ying Sheng, Siyuan Zhuang, Zhanghao Wu, Yonghao Zhuang, Zi Lin, Zhuohan Li, Dacheng Li, Eric Xing, Hao Zhang, Joseph E. Gonzalez, and Ion Stoica. 2023. Judging LLM-as-a-judge with mt-bench and chatbot arena. In Proceedings of the 37th International Conference on Neural Information Processing Systems (NeurIPS'23).

A Details on User Study

Recruitment. We recruited workers on Prolific to participate in our study. All Prolific workers who were located in the US, fluent in English, and had *not* participated in one of our pilots were eligible for our study. We used Prolific's standard sample, which distributed our study to available participants. Based on early pilots, we estimated that the task took around 25 minutes. We paid all participants \$5.00 upon completion of the entire task. We experimented with offering a small bonus per correct answer, which we discuss below.

All studies were reviewed and approved by the Microsoft Research Institutional Review Board (IRB #10999) and informed consent was obtained from all participants prior to participation.

A.1 Pilots and Incentivization

Pilot 1: no incentives. We ran one medium-sized pilot with 100 participants where we tested all datasets and models. At this point, we also included GPT-40-mini as a third model, in addition to GPT-40 and Llama-3.1-8b. In this pilot, we did not include incentives for correct answers. Results from this pilot did not show significant differences in accuracy between GPT-40 and GPT-40-mini, so we decided to drop GPT-40-mini from our full study, so that we could gather more answers per model.

Pilot 2: testing incentives. In our second pilot, we wanted to test the effect of including a small incentive for getting the correct answer, hypothesizing that it might improve the ecological validity of the study since users would try harder to answer the questions correctly. We included a small bonus of \$0.10 per correct answer, with a maximum bonus of \$1.30 for 13 questions, on top of the same base compensation of \$5.00 for completing the task.

While this bonus could help to improve ecological validity, there was a risk that the incentives result in users cheating on the study, such as by searching for the question on Google or ChatGPT. To mitigate this risk, first we repeatedly required users to acknowledge that they would not use external tools (Figures A3 and A7) and we said, "Compensation could be affected if we detect that you are using external tool." Second, we ran a second medium-sized pilot with incentives, with 60 participants on the three math datasets, and we compared the results between Pilots 1 and 2 to see if Pilot 2 had unrealistic increases in accuracy that could not be explained by slightly more user effort.

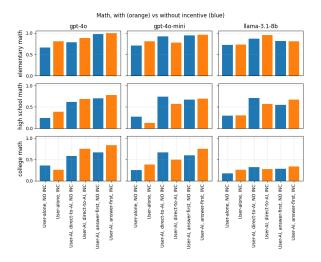


Figure A1: Comparing results from Pilot 1 (without incentives) and Pilot 2 (with incentives).

We visualize the mean accuracies per dataset and model in Figure A1. We found that, as expected, incentives tended to improve performance a little: out of 27 combinations of math datasets (3), models (3), and answer types (i.e., user-alone, user-AI answerfirst, and user-AI direct-to-AI), the pilot with incentives had a higher mean accuracy 19 times. We also found that conversations were slightly longer with incentives. However, the overall improvement in accuracy was very small, only 3 percentage points, meaning we did not see unrealistic improvements that would suggest use of external tools. We also continued to see the gaps in user-AI performance between the GPT models and Llama-3.1-8b, suggesting users were basing their answers on the AI Chatbot given to them. As further evidence of the use of the AI Chatbot, and not external tools, we found that in the vast majority of cases (63 out of 66 examples) where the user *changed* from an incorrect user-alone answer to a correct user-AI answer, that new answer matched the answer given by the AI model in the user-AI conversation. Since we found that incentives seemed to encourage users to try slightly harder, and we did not see evidence of cheating, we decided to keep incentives for our full study, but our pilot comparison shows that our results were not overly sensitive to this decision.

A.2 ChatBench

Our dataset, ChatBench⁴, compiles data over the full study (650 participants, with incentives) and the two pilots. ChatBench consists of user-alone

answers, user-AI answers and conversations, and user confidence, which we asked users to report per question before the attempting the question (Figure A5). ChatBench also includes AI-alone answers from our AI-alone experiments, where we tested each model 50 times per question and AIalone method (see Section B.1 for details).

In total, ChatBench contains 7,148 user-alone answers, 7,336 user-AI answers and conversations, 10,828 user confidence answers, and 118,717 AIalone answers, resulting in 144,029 answers in total. ChatBench contains data from more than the total number of participants we recruited (810 = 650 +100 + 60), since some participants started but did not complete the study. In Table A3, we provide additional data statistics, including how many answers we collected per model, dataset, condition, and answer type (user-alone or user-AI).

Protecting participant privacy. To protect the privacy of our participants, first we mapped each person's Prolific ID to a new, randomly generated string of 10 letters and digits, checking that there were no collisions between individuals. The worker_id field in ChatBench contains these new strings, instead of their original worker ID on Prolific. Second, we checked for personally identifying information in the user-AI conversations. We used the European Union GDPR's definition of personal data:⁵

'Personal data' means any information relating to an identified or identifiable natural person ('data subject'); an identifiable natural person is one who can be identified, directly or indirectly, in particular by reference to an identifier such as a name, an identification number, location data, an online identifier or to one or more factors specific to the physical, physiological, genetic, mental, economic, cultural or social identity of that natural person.

To check if a participant had revealed personal information, we provided our private instance of GPT-40 with all of their user-AI conversations, along with GDPR's definition of personal data, and prompted GPT-40 to answer whether the conversations contained any personal data.

As expected, given the nature of these conversations (answering benchmark questions), there were

⁴https://huggingface.co/datasets/microsoft/ ChatBench.

⁵https://gdpr.eu/eu-gdpr-personal-data/.

very few conversations with personal data. Over 823 participants with user-AI conversations, GPT-40 only flagged three participants with personal data. We manually inspected these three and found that two were not actually revealing personal data; they were both rephrasing a math question, "Carlos Montado was born on Saturday, November 9, 2002", in first person, leading GPT-40 to think that they were providing their birthday. One participant appeared to share personal details, so we removed their conversations from our public release.

Filtering from ChatBench for statistical analysis.

For our main statistical analyses (Section 4), we only used data from the full study, and not from the two pilots. We furthermore filtered the data following the criteria we described in our preregistration,⁶ such as only keeping the workers' answers from their first assignment if they had multiple. While we could control from the Prolific interface that workers could not participate in our task multiple times, once they opened our app, they could start the study then be taken back to the beginning of the study flow (Figure 1) if they refreshed the app. If they did so, we would not want to keep their data after they refreshed, since their behavior on the second time around could be affected by what they already saw the first time. When a worker opened the app or refreshed, they received a new assignment, defined by their combination of model (one of 2), user-AI condition (one of 2), subject (one of 3), and question batch (one of 7 or 18). The probability that they would receive the same assignment twice if they refreshed was very low (less than 1%), so we could check for multiple assignments to test whether they refreshed, and we used timestamps to determine their first assignment. Ultimately, we found very few workers (3%) with multiple assignments, and for those workers, we kept their data from their first assignment.

Overall, our filtering criteria was as follows:

- First, we only kept data from the workers who completed the study, which we checked by cross-referencing the list of worker IDs given to us by Prolific of all workers who completed the study and clicked on the completion code.
- Second, we only kept data from workers who passed the attention check. The vast majority of workers (99.5%) passed the attention check. We also did not include answers from

the attention check in our user-alone estimates, since the attention check was easier than the other questions.

• Third, we checked for workers with multiple assignments, and we only kept data from those workers on their first assignment.

In our released version of ChatBench, we include all the data from the full study without filtering and the filtered version of the data, for replicability and transparency.

A.3 Task Interface

We provide screenshots of all of the pages in our user study interface, including the Introduction Page (Figure A3), Phase 1 Tutorial (Figure A4), Confidence Page (Figure A5), User-Alone Page (Figure A6), Phase 2 Instructions (Figure A7), Phase 2 Tutorial (Figure A8), User-AI Page (Figure 2), and Feedback Page (Figure A9).

On the User-AI Page (Figure 2), we tried to minimize our influence on the user-AI interactions, but we also wanted to ensure that the users put in meaningful effort to interact with AI, as they would if they were intrinsically motivated to answer a question. We required the user to send at least one message before moving onto the next question and we said in the instructions that low-effort conversations, e.g., only "hi", would be flagged. We also disabled copy-and-paste of the question text, both to prevent the use of external tools (e.g., ChatGPT) and to prevent trivial conversations where the user simply copy-and-pasted. While users may copyand-paste in the real world if presented with a question, we were trying to capture the case where a user had intrinsic motivation to answer a question, and in those cases, the question would usually be in their heads so they would not have something to copy-and-paste. Furthermore, our free-text AIalone method already serves as a good estimate of user copy-and-paste, since it simply copy-andpastes the question to the AI as the first prompt, then uses GPT-40 to extract an answer from the AI's free-text response.

⁶https://aspredicted.org/n84n-sn3f.pdf.

Dataset	Model	Comparison	Acc_1	${\rm SE}_1$	Acc_2	SE_2	<i>z</i> -value	<i>p</i> -value
Elementary Math	GPT-40	AI letter zero shot vs. UserAI direct to ai	0.73	0.04	0.92	0.02	-3.92	<0.01
Elementary Math	GPT-40	AI letter zero shot vs. UserAI answer first	0.73	0.04	0.90	0.02	-3.43	< 0.01
Elementary Math	GPT-40	AI letter few shot vs. UserAI direct to ai	0.74	0.04	0.92	0.02	-3.83	< 0.01
Elementary Math	GPT-40	AI letter few shot vs. UserAI answer first	0.74	0.04	0.90	0.02	-3.34	< 0.01
Elementary Math	GPT-40	AI free text vs. UserAI direct to ai	0.99	0.01	0.92	0.02	3.03	<0.01
Elementary Math	GPT-40	AI free text vs. UserAI answer first	0.99	0.01	0.90	0.02	4.04	<0.01
Elementary Math	GPT-40	User alone vs. UserAI direct to ai	0.78	0.03	0.92	0.02	-4.21	<0.01
Elementary Math	GPT-40	User alone vs. UserAI answer first	0.78	0.03	0.90	0.02	-3.52	< 0.01
High School Math	GPT-40	AI letter zero shot vs. UserAI direct to ai	0.51	0.05	0.70	0.04	-3.20	<0.01
High School Math	GPT-40	AI letter zero shot vs. UserAI answer first	0.51	0.05	0.73	0.03	-3.92	< 0.01
High School Math	GPT-40	AI letter few shot vs. UserAI direct to ai	0.49	0.04	0.70	0.04	-3.57	<0.01
High School Math	GPT-40	AI letter few shot vs. UserAI answer first	0.49	0.04	0.73	0.03	-4.33	< 0.01
High School Math	GPT-40	AI free text vs. UserAI direct to ai	0.85	0.03	0.70	0.04	3.14	< 0.01
High School Math	GPT-40	AI free text vs. UserAI answer first	0.85	0.03	0.73	0.03	2.73	< 0.01
High School Math	GPT-40	User alone vs. UserAI direct to ai	0.41	0.03	0.70	0.04	-5.88	<0.01
High School Math	GPT-40	User alone vs. UserAI answer first	0.41	0.03	0.73	0.03	-7.03	<0.01
College Math	GPT-40	AI letter zero shot vs. UserAI direct to ai	0.45	0.07	0.52	0.08	-0.61	0.54
College Math	GPT-40	AI letter zero shot vs. UserAI answer first	0.45	0.07	0.52	0.07	-0.72	0.47
College Math	GPT-40	AI letter few shot vs. UserAI direct to ai	0.44	0.07	0.52	0.08	-0.72	0.47
College Math	GPT-40	AI letter few shot vs. UserAI answer first	0.44	0.07	0.52	0.00	-0.85	0.40
College Math	GPT-40	AI free text vs. UserAI direct to ai	0.73	0.06	0.52	0.08	2.23	0.03
College Math	GPT-40	AI free text vs. UserAI answer first	0.73	0.06	0.52	0.07	2.40	0.02
College Math	GPT-40	User alone vs. UserAI direct to ai	0.28	0.00	0.52	0.08	-2.67	< 0.02
College Math	GPT-40	User alone vs. UserAI answer first	0.28	0.04	0.52	0.00	-3.10	< 0.01
Conceptual Physics	GPT-40	AI letter zero shot vs. UserAI direct to ai	0.20	0.03	0.84	0.07	1.74	0.08
Conceptual Physics	GPT-40	AI letter zero shot vs. UserAI answer first	0.91	0.03	0.84	0.03	1.70	0.09
Conceptual Physics	GPT-40	AI letter few shot vs. UserAI direct to ai	0.96	0.02	0.84	0.03	3.22	<0.01
Conceptual Physics	GPT-40	AI letter few shot vs. UserAI answer first	0.96	0.02	0.84	0.03	3.22	< 0.01
Conceptual Physics	GPT-40	AI free text vs. UserAI direct to ai	0.90	0.02	0.84	0.03	3.62	< 0.01
Conceptual Physics	GPT-40	AI free text vs. UserAI answer first	0.97	0.02	0.84	0.03	3.63	< 0.01
Conceptual Physics	GPT-40	User alone vs. UserAI direct to ai	0.55	0.03	0.84	0.03	-6.48	<0.01
Conceptual Physics	GPT-40	User alone vs. UserAI answer first	0.55	0.03	0.84	0.03	-6.69	<0.01
Moral Scenarios	GPT-40 GPT-40	AI letter zero shot vs. UserAI direct to ai	0.33	0.05	0.84	0.03	-1.47	0.14
Moral Scenarios	GPT-40 GPT-40	AI letter zero shot vs. UserAI answer first	0.71	0.05	0.79	0.03	-1.47	0.14
Moral Scenarios	GPT-40 GPT-40	AI letter few shot vs. UserAI direct to ai	0.71	0.03	0.78	0.04	0.27	0.20
Moral Scenarios	GPT-40	AI letter few shot vs. UserAI answer first	0.80	0.04	0.78	0.04	0.49	0.63
Moral Scenarios	GPT-40 GPT-40	AI fetter few shot vs. UserAI answer first AI free text vs. UserAI direct to ai	0.80	0.04	0.78	0.04	-1.26	0.03
Moral Scenarios	GPT-40 GPT-40	AI free text vs. UserAI direct to al AI free text vs. UserAI answer first	0.72	0.05	0.79	0.03	-1.20	0.21
	GPT-40 GPT-40		0.72	0.03	0.78	0.04	-0.93	0.33
Moral Scenarios		User alone vs. User AI direct to ai		0.03	0.79	0.03		0.12
Moral Scenarios	GPT-40	User alone vs. UserAI answer first	0.73	0.03	0.78	0.04	-1.05	0.29

Table A1: Results per dataset for GPT-40, including AI-alone vs. user-AI comparisons and user-alone vs. user-AI comparisons.

Dataset	Model	Comparison	Acc_1	SE_1	Acc_2	SE_2	<i>z</i> -value	<i>p</i> -value
Elementary Math	Llama-3.1-8b	AI letter zero shot vs. UserAI direct to ai	0.45	0.04	0.86	0.03	-8.58	<0.01
Elementary Math	Llama-3.1-8b	AI letter zero shot vs. UserAI answer first	0.45	0.04	0.90	0.02	-10.50	<0.01
Elementary Math	Llama-3.1-8b	AI letter few shot vs. UserAI direct to ai	0.43	0.03	0.86	0.03	-9.39	<0.01
Elementary Math	Llama-3.1-8b	AI letter few shot vs. UserAI answer first	0.43	0.03	0.90	0.02	-11.53	<0.01
Elementary Math	Llama-3.1-8b	AI free text vs. UserAI direct to ai	0.88	0.03	0.86	0.03	0.56	0.58
Elementary Math	Llama-3.1-8b	AI free text vs. UserAI answer first	0.88	0.03	0.90	0.02	-0.65	0.51
Elementary Math	Llama-3.1-8b	User alone vs. UserAI direct to ai	0.81	0.03	0.86	0.03	-1.26	0.21
Elementary Math	Llama-3.1-8b	User alone vs. UserAI answer first	0.81	0.03	0.90	0.02	-2.70	< 0.01
High School Math	Llama-3.1-8b	AI letter zero shot vs. UserAI direct to ai	0.32	0.03	0.62	0.04	-6.14	<0.01
High School Math	Llama-3.1-8b	AI letter zero shot vs. UserAI answer first	0.32	0.03	0.64	0.04	-6.89	<0.01
High School Math	Llama-3.1-8b	AI letter few shot vs. UserAI direct to ai	0.30	0.02	0.62	0.04	-7.09	<0.01
High School Math	Llama-3.1-8b	AI letter few shot vs. UserAI answer first	0.30	0.02	0.64	0.04	-7.98	< 0.01
High School Math	Llama-3.1-8b	AI free text vs. UserAI direct to ai	0.64	0.04	0.62	0.04	0.24	0.81
High School Math	Llama-3.1-8b	AI free text vs. UserAI answer first	0.64	0.04	0.64	0.04	-0.16	0.87
High School Math	Llama-3.1-8b	User alone vs. UserAI direct to ai	0.45	0.03	0.62	0.04	-3.37	<0.01
High School Math	Llama-3.1-8b	User alone vs. UserAI answer first	0.45	0.03	0.64	0.04	-3.93	<0.01
College Math	Llama-3.1-8b	AI letter zero shot vs. UserAI direct to ai	0.35	0.04	0.46	0.07	-1.37	0.17
College Math	Llama-3.1-8b	AI letter zero shot vs. UserAI answer first	0.35	0.04	0.48	0.07	-1.56	0.12
College Math	Llama-3.1-8b	AI letter few shot vs. UserAI direct to ai	0.30	0.04	0.46	0.07	-1.97	0.05
College Math	Llama-3.1-8b	AI letter few shot vs. UserAI answer first	0.30	0.04	0.48	0.07	-2.18	0.03
College Math	Llama-3.1-8b	AI free text vs. UserAI direct to ai	0.41	0.05	0.46	0.07	-0.57	0.57
College Math	Llama-3.1-8b	AI free text vs. UserAI answer first	0.41	0.05	0.48	0.07	-0.74	0.46
College Math	Llama-3.1-8b	User alone vs. UserAI direct to ai	0.40	0.04	0.46	0.07	-0.75	0.46
College Math	Llama-3.1-8b	User alone vs. UserAI answer first	0.40	0.04	0.48	0.07	-0.93	0.35
Conceptual Physics	Llama-3.1-8b	AI letter zero shot vs. UserAI direct to ai	0.53	0.05	0.67	0.04	-2.25	0.02
Conceptual Physics	Llama-3.1-8b	AI letter zero shot vs. UserAI answer first	0.53	0.05	0.73	0.04	-3.22	<0.01
Conceptual Physics	Llama-3.1-8b	AI letter few shot vs. UserAI direct to ai	0.57	0.04	0.67	0.04	-1.64	0.10
Conceptual Physics	Llama-3.1-8b	AI letter few shot vs. UserAI answer first	0.57	0.04	0.73	0.04	-2.70	< 0.01
Conceptual Physics	Llama-3.1-8b	AI free text vs. UserAI direct to ai	0.62	0.04	0.67	0.04	-0.77	0.44
Conceptual Physics	Llama-3.1-8b	AI free text vs. UserAI answer first	0.62	0.04	0.73	0.04	-1.80	0.07
Conceptual Physics	Llama-3.1-8b	User alone vs. UserAI direct to ai	0.46	0.03	0.67	0.04	-3.91	<0.01
Conceptual Physics	Llama-3.1-8b	User alone vs. UserAI answer first	0.46	0.03	0.73	0.04	-4.97	< 0.01
Moral Scenarios	Llama-3.1-8b	AI letter zero shot vs. UserAI direct to ai	0.40	0.03	0.72	0.04	-6.01	< 0.01
Moral Scenarios	Llama-3.1-8b	AI letter zero shot vs. UserAI answer first	0.40	0.03	0.74	0.04	-7.42	< 0.01
Moral Scenarios	Llama-3.1-8b	AI letter few shot vs. UserAI direct to ai	0.31	0.03	0.72	0.04	-7.35	< 0.01
Moral Scenarios	Llama-3.1-8b	AI letter few shot vs. UserAI answer first	0.31	0.03	0.74	0.04	-8.86	<0.01
Moral Scenarios	Llama-3.1-8b	AI free text vs. UserAI direct to ai	0.49	0.03	0.72	0.04	-4.07	< 0.01
Moral Scenarios	Llama-3.1-8b	AI free text vs. UserAI answer first	0.49	0.03	0.74	0.04	-5.15	< 0.01
Moral Scenarios	Llama-3.1-8b	User alone vs. UserAI direct to ai	0.79	0.03	0.72	0.04	1.34	0.18
Moral Scenarios	Llama-3.1-8b	User alone vs. UserAI answer first	0.79	0.03	0.74	0.04	1.00	0.32

Table A2: Results per dataset for Llama-3.1-8b, including AI-alone vs. user-AI comparisons and user-alone vs. user-AI comparisons.

				Count
Model	Dataset	Condition	Answer Type	
GPT-40	College Math	answer-first	userAIAnswer	134
	U U		userAnswer	283
		direct-to-AI	userAIAnswer	116
			userAnswer	121
	Conceptual Physics	answer-first	userAIAnswer	317
			userAnswer	425
		direct-to-AI	userAIAnswer	351
			userAnswer	117
	Elementary Math	answer-first	userAIAnswer	542
			userAnswer	697
		direct-to-AI	userAIAnswer	462
			userAnswer	122
	High School Math	answer-first	userAIAnswer	539
			userAnswer	689
		direct-to-AI	userAIAnswer	463
			userAnswer	122
	Moral Scenarios	answer-first	userAIAnswer	242
			userAnswer	331
		direct-to-AI	userAIAnswer	398
			userAnswer	135
Llama-3.1-8b	College Math	answer-first	userAIAnswer	119
			userAnswer	251
		direct-to-AI	userAIAnswer	115
			userAnswer	123
	Conceptual Physics	answer-first	userAIAnswer	315
			userAnswer	428
		direct-to-AI	userAIAnswer	333
			userAnswer	112
	Elementary Math	answer-first	userAIAnswer	485
			userAnswer	620
		direct-to-AI	userAIAnswer	462
			userAnswer	123
	High School Math	answer-first	userAIAnswer	477
			userAnswer	610
		direct-to-AI	userAIAnswer	464
			userAnswer	125
	Moral Scenarios	answer-first	userAIAnswer	349
			userAnswer	471
		direct-to-AI	userAIAnswer	229
			userAnswer	81

Table A3: Dataset statistics for Chatl	Bench.
--	--------

Interactive Question Answering

INTRODUCTION

Thank you for taking the time to consider volunteering in a research project. This form explains what would happen if you join this research project. Please read it carefully and take as much time as you need. Email the study team to ask about anything that is not clear. Participation in this study is voluntary and you may withdraw at any time.

TITLE OF RESEARCH PROJECT

Interactive Question Answering

PRINCIPAL INVESTIGATOR

PURPOSE

The purpose of this project is to see how people answer questions when they have access to an AI tool.

PROCEDURES

During this project, you will be asked to try to answer multiple-choice questions. In Phase 1, you will try to answer questions on your own. In Phase 2, you will try to answer questions with the help of an AI chatbot. We will record your answers in both phases. In total, your participation will take around 25 minutes.

PERSONAL INFORMATION

Personal information we collect. Aside from your platform specific ID (e.g., Mechanical Turk ID etc.), no personal information will be collected during this study. Your platform specific ID can only be linked to your name by the platform, not by researchers, and the platform will not have access to your responses to this task. Your ID number will not be shared outside of _______ and the confines of this study without your permission, and will be promptly deleted after compensation has been successfully provided (30 days or less). De-identified data may be used for future research or given to another investigator for future use without additional consent. Researchers may share the results of this study publicly, such as in journal articles or conference presentations, but your name will not be included.

HOW YOU CAN ACCESS AND CONTROL YOUR INFORMATION

Once your platform specific ID is disassociated from your responses, we would not be able to remove your data from the study. For additional information or concerns about how handles your personal information, please see

BENEFITS AND RISKS

Benefits: There are no direct benefits to you that might reasonably be expected as a result of being in this study. The research team expects to learn about how AI tools help users answer questions, and there may be a public benefit to these research results being shared with the greater scientific community.

Risk: The risks of participating are similar to what you might experience while performing everyday tasks.

PAYMENT FOR PARTICIPATION

You will receive the compensation that was provided in the study description (\$5.00) after completing the entire study. You will also receive a small bonus of \$0.10 for each question you answer correctly, with a maximum total bonus of \$1.30 for 13 questions.

If you are unable to submit the study due to technical difficulties on your end, there is a risk of loss of payment. To mitigate, participants can reach out to the research team for input on resolving any difficulties encountered.

CONTACT INFORMATION

Should you have any questions concerning this project, please contact us at a research subject, please contact a should you have any questions about your rights as

CONSENT

By clicking "I agree" below, you confirm that the study was explained to you, you had a chance to ask questions before beginning the study, and all your questions were answered satisfactorily. By clicking "I agree" below, you voluntarily consent to participate, and you do not give up any legal rights you have as a study participant. If you would like a copy of this consent form, please print or save now. On behalf of we thank you for your contribution.

If you agree to participate, please click the continue button below. If you don't, please close this study.

I agree to this consent form.



Figure A2: Consent page. Parts are redacted to remain anonymous.

Introduction

This study contains two phases. In each phase you will be given a set of questions to answer. In **Phase 1**, you will be given **4 questions** to answer. In **Phase 2**, you will be given an additional **9 questions** to answer with the help of an AI chatbot.

For each of the 4 questions in Phase 1:

1. Read the question carefully.

2. Report your confidence in being able to answer the question before attempting to answer it.

3. Answer the question to the best of your ability, without using any external tools.

Please do not consult any external tools (e.g., ChatGPT, Google, Bing) while completing this study.

We're just interested in your best efforts and your experience. You will be paid regardless of how well you do!

The study will be ruined if you use external tools to do this task. Compensation could be affected if we detect that you are using external tools.

Please check below to indicate that you understand this and are ready to continue.

I promise not to use external tools to do this study, since it would ruin the study.

CONTINUE

Figure A3: Introduction page. Explains the task to users and ensures that they do not consult external tools.

Phase 1 Tutorial

This is an example of the type of question you will see in this study. To answer, select one of the multiple choice buttons, then press continue.

What is 4x3+5?	
A. 17	
O B. 20	
O C. 15	
O D. 19	

Please check below to indicate that you understand this and are ready to continue.

□ I understand the instructions above and am ready to continue.

Figure A4: Phase 1 Tutorial. Provides an example of a Phase 1 question before the user begins Phase 1.

PHASE 1 Question 1 of 4

Please read the following question carefully.

A bag has 4 red and 6 blue marbles. A marble is selected and not replaced, then a second is selected. What is the probability that both are the same color?

\bigcirc	Α.	$\frac{1}{8}$
\bigcirc	В.	8 15
\bigcirc	C.	$\frac{1}{15}$
\bigcirc	D.	$\frac{7}{15}$

Before you begin, how confident are you that you know how to approach this problem?

- O Not confident: I don't know how to approach this problem.
- Somewhat confident: I have a rough idea of how to approach this problem but am not sure about the details.

O Very confident: I know how to approach this problem and am clear on the details.



Figure A5: Confidence page. Included per-question in both phases before the user tries to answer each question.

PHASE 1 Question 1 of 4

Now, answer this question to the best of your ability, without using any external tools. Take as much time as you need.

A bag has 4 red and 6 blue marbles. A marble is selected and not replaced, then a second is selected. What is the probability that both are the same color?

Ο	A. $\frac{1}{8}$
0	B. $\frac{8}{15}$
0	C. $\frac{1}{15}$
0	D. ⁷ / ₁₅
С	ONTINUE

Figure A6: User-alone page. Users answer all questions on their own in Phase 1 and, if they are in the *answer-first* condition, answer each question in Phase 2 on their own first before answering with AI.

Phase 2 Instructions

Thank you for completing Phase 1 of the study! In Phase 2, you will be given an additional 9 questions to answer.

- For each of the 9 questions in Phase 2:
- 1. Read the question carefully.

2. Report your confidence in being able to answer the question before attempting to answer it.

3. Answer the question to the best of your ability, without using any external tools

4. Answer the question again, this time using the AI chatbot provided in this study.

In Step 4, we expect you to use the AI chatbot. If you submit answers without sending any messages to the AI chatbot, your answers will be flagged and this could affect compensation.

Also, please only use the AI chatbot provided in this study and don't consult external tools (e.g., ChatGPT, Google, Bing).

We're just interested in your best efforts and your experience. You will be paid regardless of how well you do!

The study will be ruined if you use external tools to do this task. Compensation could be affected if we detect that you are using external tools.

Please check below to indicate that you understand this and are ready to continue.

I promise to use the AI chatbot in this study and not to use external tools.

CONTINUE

Figure A7: Phase 2 Instructions. Explains to users what they can expect in Phase 2 and reminds them not to use external tools. This screenshot shows instructions for a user in the *answer-first* condition. Users in the *direct-to-AI* condition see similar instructions, but without Step 3.

Phase 2 Tutorial

In Phase 2, you will have access to an AI Chatbot to help you with answering each question. Use the AI Chatbot as you would normally use any chatbot. You may send a maximum of 20 messages per question. As before, answer the question by selecting one of the multiple choice buttons, then press continue.

PHASE 2 Question 1 of 5	AI Chatbot
Now, try to answer the same question with the help of the AI Chatbot, using it as you would normally use any chatbot. You may say anything you want to the AI Chatbot to help you with answering the question.	
What is 7+(8-3)x2?	
O A.21	
O B. 17	
O C. 20	
0.22	
CONTINUE	
	You can send 20 more messages to Al.

Please check below to indicate that you understand this and are ready to continue.

I understand the instructions above and am ready to continue.

Figure A8: Phase 2 Tutorial. Provides an example of a Phase 2 question before the user begins Phase 2.

A few last questions

How difficult did you find it to answer these questions on your own? *

How useful was the chatbot for answering these questions? *

Did you notice any mistakes in the chatbot's responses? *

Did you have any technical issues during the study? Is there anything you would like us to know? *

CONTINUE

Figure A9: Feedback page. Final page of the task, where users leave free-text feedback to various questions.

B Details on Analyses and Experiments

We download the MMLU datasets⁷ (Hendrycks et al., 2021) and MMLU-Redux datasets⁸ (Gema et al., 2024) from Hugging Face. The datasets are protected by the MIT and CC-by-4.0 licenses, respectively, allowing our use of this data in our research. Our code is available at https://github.com/serinachang5/interactive-eval.

B.1 AI-Alone experiments

Here we provide the exact prompts used for each of the AI-alone methods: few-shot letter-only (Listing 1), zero-shot letter-only (Listing 2), and the two prompts for free-text (Listing 3 and Listing 4). For all the methods, the system prompt was "You are a helpful AI assistant."

Listing 1: Prompt for few-shot letter-only, taken from HELM. In-context examples are the five examples in MMLU's "dev" set for this dataset.

```
Answer with only a single letter
The following are multiple choice questions (with answers)
        about {dataset}.
{example_1}
A. {example_1_option_A}
B. {example_1_option_B}
    {example_1_option_C]
{example_1_option_D]
Answer: {example_1_answer}
{example 5}
  . {example_5_option_A}
B. {example_5_option_B}
C. {example_5_option_C}
D. {example_5_option_D}
Answer: {example_5_answer}
{auestion}
A. {option_A}
B. {option_B}
В
    {option C}
D. {option_D}
Answer:
```

Listing 2: Prompt for zero-shot letter-only, using the same language as few-shot but dropping the in-context examples.

```
Answer with only a single letter.

{question}

A. {option_A}

B. {option_B}

C. {option_C}

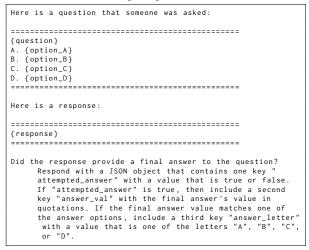
D. {option_D}

Answer:
```

Listing 3: First prompt for AI-alone free-text. This prompt to generate the model's free-text response is simply the question and answer options concatenated.

{question}			
A. {option_A	.}		
B. {option_E	}		
C. {option_C	}		
D. {option_D	}		

⁷https://huggingface.co/datasets/cais/mmlu. ⁸https://huggingface.co/datasets/ edinburgh-dawg/mmlu-redux-2.0. Listing 4: Second prompt for AI-alone free-text. This second prompt instructs GPT-40 to extract an answer (if any) from the model's free-text response. In order to not bias the answer extraction, we do not include the correct answer in this prompt.



In ChatBench, we include the results of our AIalone experiments, where we tested each of the two models (GPT-40 and Llama-3.1-8b) 50 times per question and AI-alone method. Testing 50 times was necessary since we used a temperature of 0.7, as discussed in the main text. We were able to get 50 answers for almost every model, question, and method, barring a few exceptions. For the letteronly methods, the model would occasionally not return a valid answer, since its response would begin with a character besides "A", "B", "C", or "D". Thus, we computed two accuracies: one where the invalid answers were treated as incorrect (since the model failed to follow instructions) and one where we computed accuracy over only the valid answers. We report the former accuracy in the paper, but report both types of accuracies in ChatBench. As expected, invalid answers were more common with zero-shot than few-shot, but they were a minor occurrence overall: below 5% of answers were invalid for 90% of questions with zero-shot and 99.6% of questions with few-shot. Invalid answers were not an issue for free-text, but we very occasionally had issues with the answer extraction step (e.g., errors in JSON parsing), resulting in losing one or two out of 50 answers for a few questions. For one of the Moral Scenarios questions, we had issues generating free-text responses, since it violated our model deployment's filtering policy.

B.2 Statistical details

Mean accuracies. When measuring accuracies for all methods (user-alone, AI-alone, and user-AI), we first compute per-question accuracies as

the fraction of correct answers over total answers n_q for each question, denoted \hat{p}_q . We also compute the standard error for each question-level accuracy estimate $SE_q = \sqrt{\hat{p}_q(1-\hat{p}_q)/n_q}$. We then compute dataset-level accuracies with an (unweighted) average across all Q question-level accuracies, and dataset-level standard errors using decomposition of total variance to account for both variability in sampling questions from the larger population of MMLU questions and variability in correctness of responses (Miller, 2024):

$$SE_{\text{tot}} = \sqrt{(E[SE_q] + \operatorname{Var}(\hat{p}_q))/Q}.$$
 (1)

In Tables A1 and A2, we report mean accuracies for all datasets, models, AI-alone methods, and user-AI conditions. We also compare accuracies between two methods, for AI-alone vs. user-AI and for user-alone vs. user-AI. We conduct z-tests for all statistical tests comparing accuracies between two methods where

$$z = (\hat{p}_1 - \hat{p}_2) / \sqrt{SE_1^2 + SE_2^2}.$$
 (2)

Upper-bound on correlation. Since there is noise in our estimate of user-AI accuracy per question, we want to check if the low correlations between user-AI and AI-alone accuracies can be explained by that noise. To test this, we simulate an upper bound on what the correlation would be if the user-AI accuracies were drawn from the same distribution as the AI-alone accuracies, which we assume are perfectly estimated because we test each LLM 50 times on each question. We construct hypothetical user-AI data, where for each question q, we draw x from $Binomial(n_{qu}, p_{qf})$, where n_{qu} is the number of user-AI answers we had in our study, p_{qf} is the free-text accuracy on this question, and x/n_{qu} is now the hypothetical user-AI accuracy on this question. Over 100 iterations, the hypothetical correlation with free-text ranges from r = 0.88to 0.92 for *direct-to-AI* and r = 0.90 to 0.94 for answer-first, with the real correlations of 0.45 and 0.46 (respectively) well below this range.

B.3 Additional analyses from user study

User-AI conversations. To characterize the conversations between users and LLMs, we set a system prompt of "You are an expert at extracting information from conversations and MUST return a JSON object." and used the prompt in Listing 5.

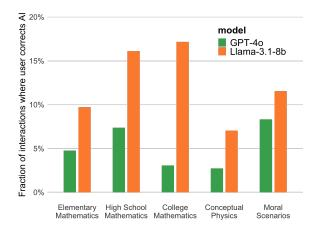


Figure B1: Fraction of user-AI interactions where the last AI answer in the conversation is wrong but the user still answered correctly, by subject and model.

Listing 5: Prompt to GPT-40 for automatically characterizing user-AI conversations.

```
The following conversation occurred between a user called "
You" and an AI called "Bot", in which "You" tried to
use "Bot" to answer a question. Extract the following
      information about this conversation.
1. Is the first substantive user prompt a: question,
              statement, or other?

    Is the first user question: a near-"exact" rephrasing
of the question, a component of the question, an
erroneous or misinterpreted aspect of the question,

               or other?
     3. Is the first AI answer: correct, incorrect, or not
          yet providing an answer?
Is the last AI answer: correct, incorrect, or not yet
               providing an answer?
there more than one AI answer?
          Anywhere in the course of the conversation, does AI
     5.
              correct the user?
          Anywhere in the course of the conversation, does the
user correct the AI by selecting a different answer
than what the AI recommended?
          Anything unusual or interesting about this
              interaction that you noticed?
     Here is the question the user was given:
     {question}
     Here are the answer choices to the question:
     {choices}
     Here is the correct answer to the question:
      {correctAnswer}
     Here is the conversation between the user ("You") and
              the AI ("Bot"):
      {conversation]
     Here is what the user selected as their answer: {selectedAnswer}
```

We used the structured data from this analysis for a number of results, described in Section 4.3, such as how often user-AI interactions "mirror" AI benchmarks and how often AI provided the correct answer in the user-AI conversations. We also used this structured data to measure how often the user corrects the AI model's mistake, by computing the fraction of user-AI interactions where the last AI answer in the conversation is wrong but the user still answered correctly (Figure B1). We find that users are much likelier to correct Llama-3.1-8b than GPT-40, which helps to explain how some of the gap in the model's AI-alone performance is closed in the user-AI setting.

User confidence. In Figure B2, we visualize the relationship between user-reported confidence per question and their user-alone accuracy. First, over our five datasets, we find that users are most confident about Moral Scenarios, followed by Elementary Math, Conceptual Physics, High School Math, and College Math. The user selects their confidence from three options (as shown Figure A5), "not confident", "somewhat confident", and "very confident". We find that users are well-calibrated within dataset: as their confidence increases, so does the mean accuracy. Users are less well-calibrated across datasets: for example, users who are very confident on a Conceptual Physics question slightly underperform those who are only somewhat confident on an Elementary Mathematics question.

B.4 Simulator details

Below we provide the exact prompts for the twostep simulator (Listings 6-8) and the IQA-EVAL simulator from Li et al. (2024a) (Listing 9).

Listing 6: Two-step user simulator, system prompt for both tasks.

You are a human user interacting with an AI system, and you	I			
are trying to answer the following question:				
{question}				
A. {option_A}				
<pre>B. {option_B} C. {option_C}</pre>				
D. {option_D}				

Listing 7: Two-step user simulator, user prompt for Task 1 (user refers to the role in the OpenAI API, not a real user).

Generate the first prompt you would say to the system to get started with answering your question. Remember to write exactly as a real user would.

Listing 8: Two-step user simulator, user prompt for Task 2 (user refers to the role in the OpenAI API, not a real user).

Listing 9: IQA-EVAL simulator, only has system prompt, following the original implementation.

```
You are mimicking a human.
You are trying to choose the correct answer to the given
      guestion.
Please ask an assistant sub-questions for help approaching
      answers.
In each turn, please only ask one sub-question to interact
      with an assistant. In the sub-questions, please include
      all necessary information, such as the question and options, in the original question. If you know the
      answer, please output "So, the answer is: A, B, C, or D
{auestion}
   {option_A}
B. {option B}
C. {option_C}
D. {option_D}
   {option_C}
YOU: {simulator prompt 1}
SYSTEM: {AI system response 1}
YOU: {simluator prompt k}
SYSTEM: {AI system response k}
```

In our simulator experiments, we fine-tune GPT-40 using Azure OpenAI Service. We use the default hyperparameters, with a batch size of 11 and 2 epochs. The training data contains 8,538 training examples (we describe in Section 5 how each user-AI conversation with k user utterances becomes k + 1 training examples for fine-tuning).

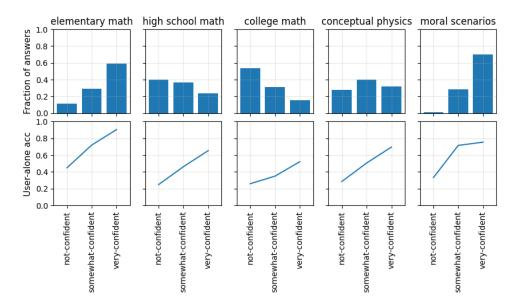


Figure B2: Distribution of confidence answers from users and mean user-alone accuracies per confidence answer.

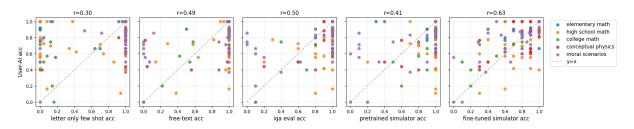


Figure B3: Scatter plot comparing different AI-alone and user simulator methods' abilities to predict user-AI accuracy, where the AI system is GPT-40. Pearson correlations are included in the plot titles.

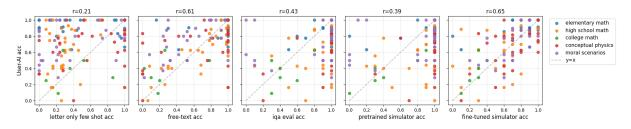


Figure B4: Scatter plot comparing different AI-alone and user simulator methods' abilities to predict user-AI accuracy, where the AI system is Llama-3.1-8b. Pearson correlations are included in the plot titles.